



SYMBOLS AND FINISHES LEGEND

SYMBOLS



= SHELF SAFELY LOCKED DURING TRANSPORTATION AND AT HOME.



= ANTI-TURNOVER LOCKING SYSTEM



= NORMS / PATENTS



= PHILLIPS / POZIDRIV



= WITH BUFFER



= PART NO.



= BLADE SLOT



= WITH MAGNET



= PCS. PER PACKAGE



= COMBI SLOT



= HEXAGONAL SOCKET



= NEWTON



= CAPACITY LOADING



= HEXALOBULAR SOCKET



= FRICTION



= WOOD / GLASS THICKNESS



= COUNTERSUNK HEAD



= AUTOMATIC



= HOLE DIAMETER



= PAN HEAD



= DROP DOWN



= DIAMETER



= FLANGE HEAD

= FLAT HEAD



= STANDARD HINGE



= LENGTH



= TRILOBULAR SCREW



= KIMANA HINGE



= HEIGHT



= SELF-TAPPING SCREW



= FLAP HINGE



= LEFT VERSION

= RIGHT VERSION



= EURO THREAD



= WITH SPRING



= SETTING CODE



= METRIC THREAD



= WITHOUT SPRING



= PCS. PER PAD



= PRE-INSERTED SCREW



= REVERSED SPRING



= CUT ON REQUEST



= PRE-INSERTED SCREW AND SPREADING BUSH



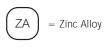
= SELF ADHESIVE



= WITH FLANGE

NOTE: Printing errors and omissions may exist despite our best efforts to ensure accurancy. We reserve the right to alter specifications without notice.

MATERIALS





= High Speed HSS Steel

= Acrylonitrile ABS Butadiene Styrene

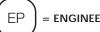


 Nickel-plated Zinc Alloy

Zinc-plated STzk Steel

AL= Aluminium WD = Wood

= Ethylene Vinyl EVA Acetate



= ENGINEERING PLASTIC

other engineering plastic available on request + (EP

SR = SOFT RUBBER

= other soft rubber available on request + (SR



= Natural Engineering Plastic

EPc

= Clear Engineering Plastic

SRn

= Natural Soft Rubber



= White Engineering Plastic

EPg = Grey Engineering Plastic SRw

= White Soft Rubber



= Water Green Engineering Plastic

EPa

= Anthracite Engineering Plastic



= Black Soft Rubber



FINISHES



= OTHER FINISHES AVAILABLE ON REQUEST

PART NO.	FINISHES	PART NO.	FINISHES	PART NO.	FINISHES
00	Insignificant finish	IF	Middle Grey	RO	Red
AA	Natural	IJ	Light Grey	UT	T-Met 9007
AB	White	IL	Grey 20	UZ	T-Met
AE	White 9010	IN	Grey met. 26	WA	Bronzed
EA	Black	JB	Bright Aluminium	WI	Burnished
EC	Matt Black	JC	Aluminium - Chrome	XD	Satin-finished Steel
EE	Anthracite	JD	Matt Aluminium	YA	Nickel-plated
EW	Grey 9007	JE	Satin-finished Aluminium	ΥВ	Bright Nickel-plated
FU	Gunmetal	JF	Aluminium - Brass	YC	Matt Nickel-plated
FV	Gunmetal V52	JG	Aluminium 5	YD	Satin-finished Nickel-plated
GR	Raw	JL	Aluminium PE 11	YQ	Black Nickel
НА	Brass-Plated	JM	Aluminium RAL 9006	Z9	Black Zinc
НН	Tropicalized	КА	Chrome	ZA	Zinc alloy
HL	Raw Brass	КВ	Bright Chrome	ZN	Zinc-plated
нх	Graphite	КС	Matt Chrome	ZQ	Bright Gold
IA	Grey	LD	Brown 8019	ZY	Titanum
IB	Metallic Grey	NN	Metallic Beige	ZZ	Clear





TARGET J10

TARGET J10 is a structural connecting fitting with high fastening capacity, suitable for mounting with wood dowels.

TARGET J10 is an ideal solution for the installation of cabinets in tight spaces. It provides the possibility of pre-assembling into the panels without obstructing the packaging.

Through an additional drilling spot on the bottom panel, it allows to adjust the leveller placed underneath with a common allen wrench.

FEATURES AND BENEFITS

Easy pre-assembling

Simple pre-insertion into the panels. Conceived for automatic assembling.

Suitable for furniture in kit

Its unique features make TARGET the ideal solution for kit furniture.

No hardware kits

There is no need of hardware kits.

High-speed assembling

Mounting is extremely fast and efficient thanks to the pre-assembling of the panels.

Strong structural fastening

The panels are hard and securely fastened, therefore the cabinet is 100% stress-resistant.

Wide range of applications

Practical solution for a wide range of applications.



Interzum Award: Intelligent material & design 2017

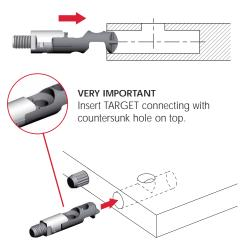
High Product Quality

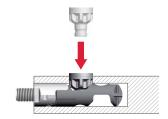






INSTALLATION



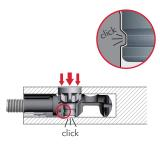


Place the pinion screw from above.

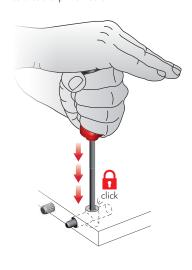




By turning the pinion screw, the threaded dowel makes a synchronized rotation.



Press strongly with PZ2 cross screwdriver to slot the pinion screw in.

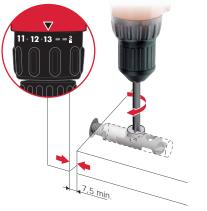


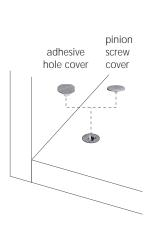
ASSEMBLING



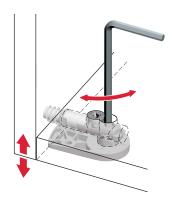
VERY IMPORTANT

Cordless driver drill to be used ONLY with **friction mode** on.





LEVELLER ADJUSTMENT

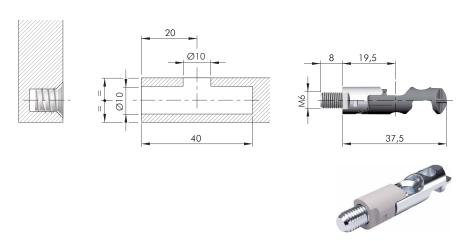


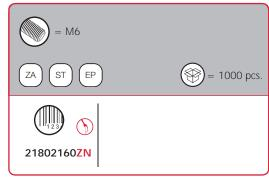
For details refer to the related section about adjustable feet available.

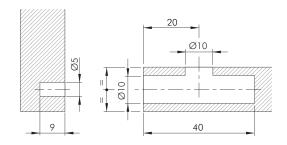


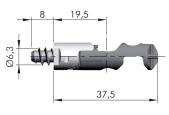


TARGET J10

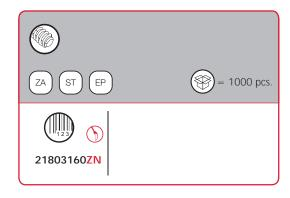


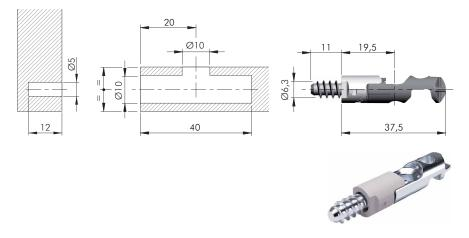


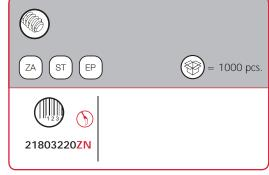






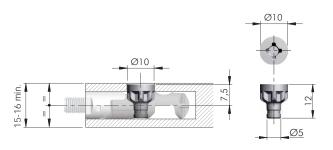




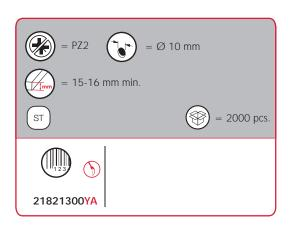


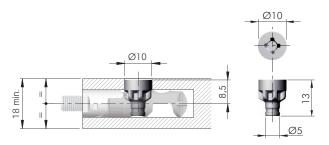




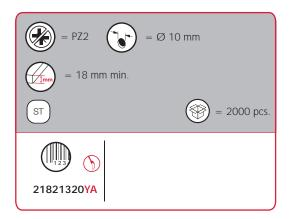


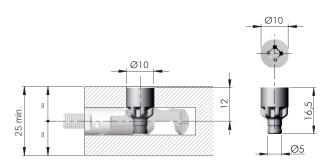




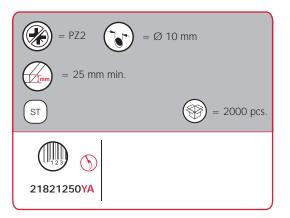














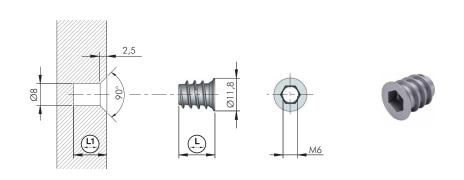


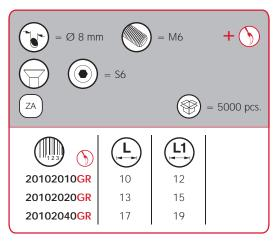


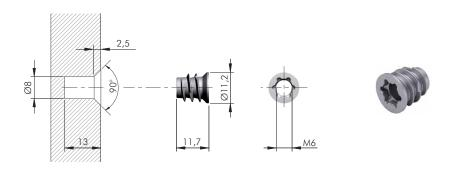


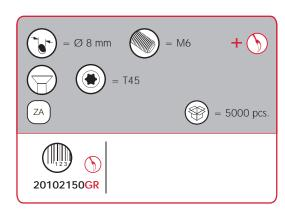
TARGET FIXING ACCESSORIES

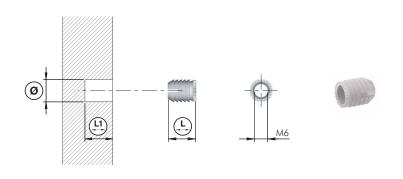
TALIANA

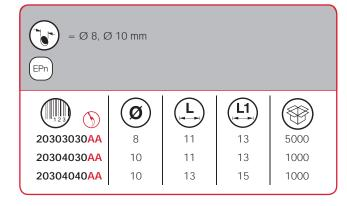








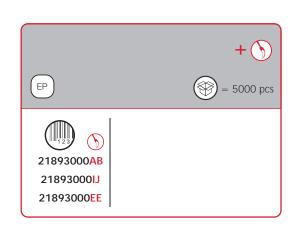




TARGET J10 PINION SCREW COVER





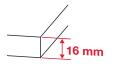


TARGET



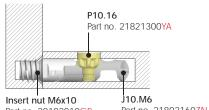


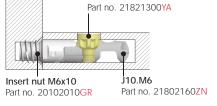


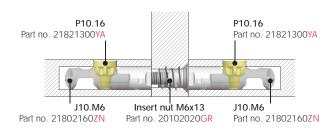


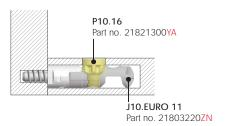
Euro thread

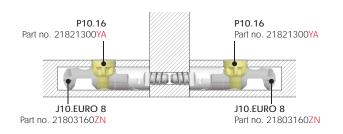






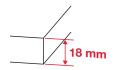






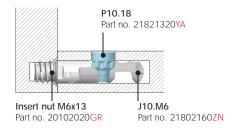


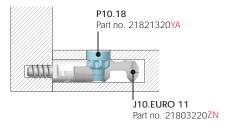


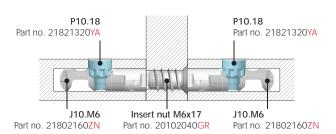


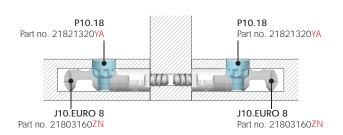
Euro thread





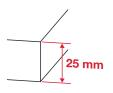






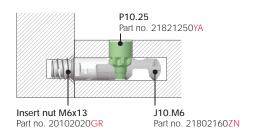
M6 thread

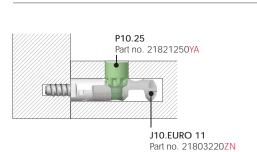


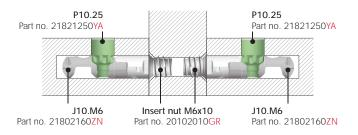


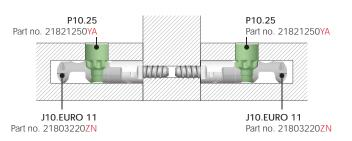
Euro thread















LH7.28 ADJUSTABLE LEVELLER FOR TARGET J10

LH levellers include a range of adjustable feet especially conceived for cabinet construction with TARGET J10 and TARGET J12.

Both LH7.28 and LH7.20 are suitable for wall units with weight-bearing bottoms and offer 5 mm adjustment with leveller safety locking when fully adjusted.

The engineering plastic glide is indipendent to prevent the scratching of the floor.

The loading capacity is 150 Kg each for both versions.

Specific features of LH7.28:

- Minimum panel thickness 16mm in combination with Target J10.
- Adjustment to be carried out with an S4 key by drilling a bespoke hole on the panel.

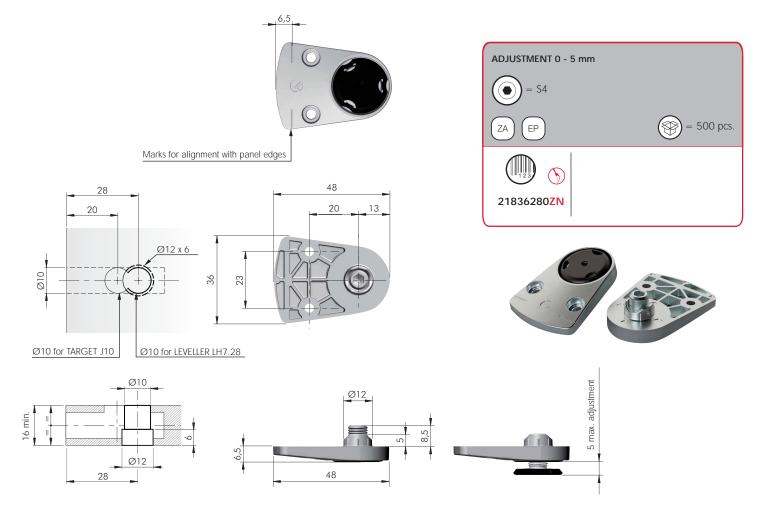


DRILLING PLAN DETAIL INSTALLATION **ADJUSTMENT** Standard drilling plan for TARGET J10 Hole for LH7.28 LEVELLER S4 mm allen wrench Ø10 6,5 min Ø12 ADJUSTMENT 0 - 5 mm Recommended 2 pan head wood screws Ø 3,5 x 16 mm **COVER CAP INSERTING**

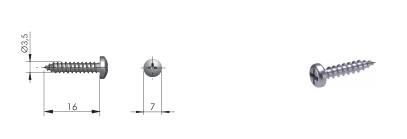


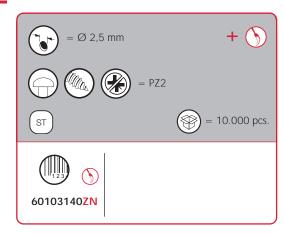






LH7.28 LEVELLER ACCESSORY

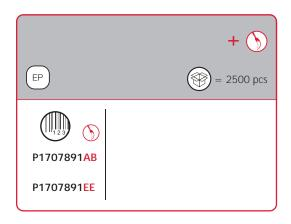




LH7.28 LEVELLER COVER CAP











TARGET J12 is a structural connecting fitting with high fastening capacity, suitable for mounting with wood dowels.

TARGET J12 is an ideal solution for the installation of cabinets in tight spaces. It provides the possibility of pre-assembling into the panels without obstructing the packaging.

The through-passing hole allows to adjust the leveller placed underneath with a common allen wrench.

FEATURES AND BENEFITS

Easy pre-assembling

Simple pre-insertion into the panels. Conceived for automatic assembling.

Suitable for furniture in kit

Its unique features make TARGET the ideal solution for kit furniture.

No hardware kits

There is no need of hardware kits.

High-speed assembling

Mounting is extremely fast and efficient thanks to the pre-assembling of the panels.

Strong structural fastening

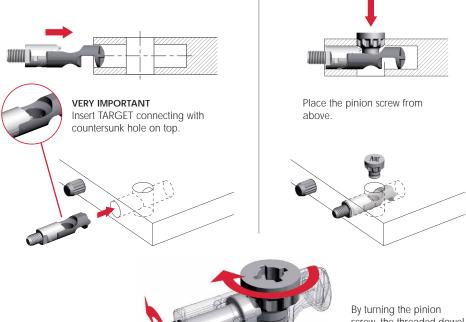
The panels are hard and securely fastened, therefore the cabinet is 100% stress-resistant.

Wide range of applications

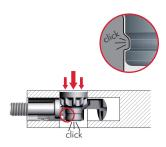
Practical solution for a wide range of applications.



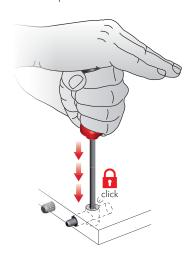








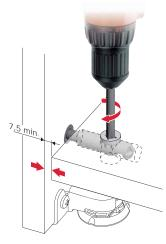
Press strongly with PZ2 cross screwdriver to slot the pinion screw in.



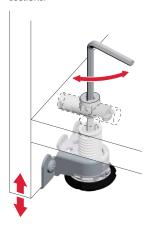
ASSEMBLING AND LEVELLER ADJUSTMENTS

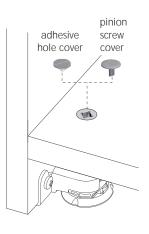






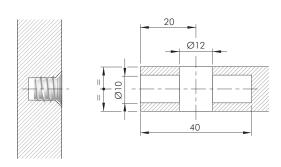
For details about adjustable levellers for TARGET J12 refer to the related sections.






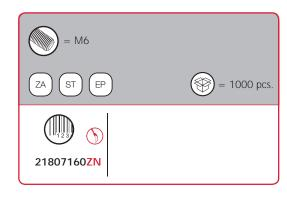


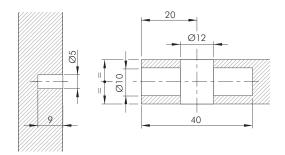
TARGET J12

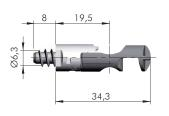




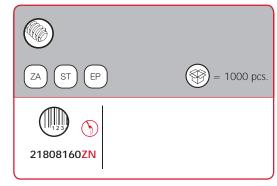


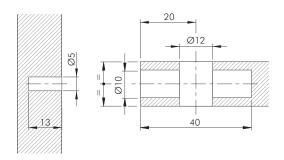


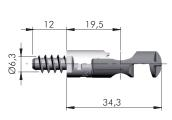




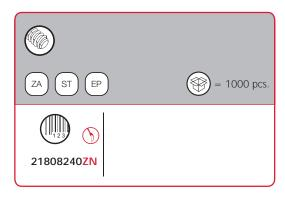






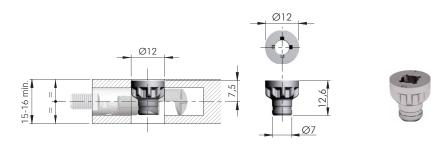


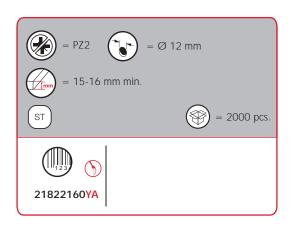


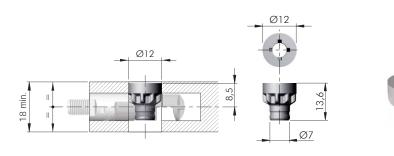


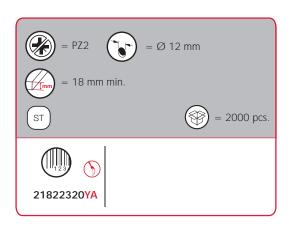


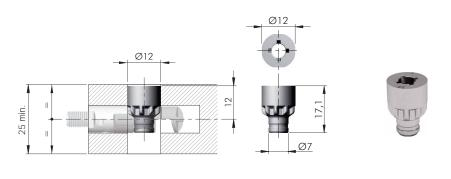


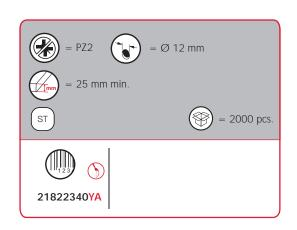










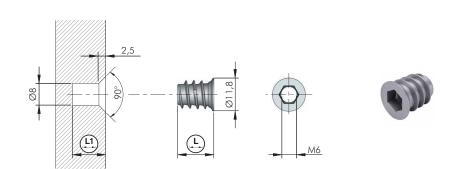


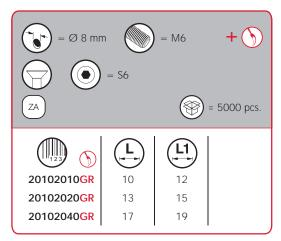


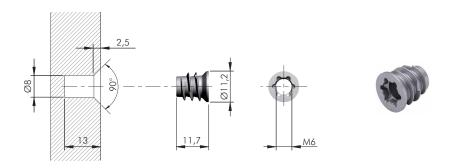


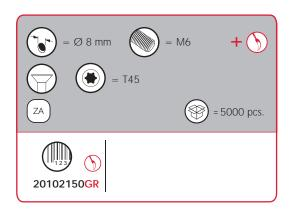


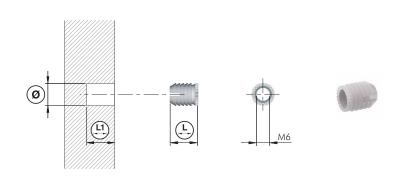
TARGET FIXING ACCESSORIES

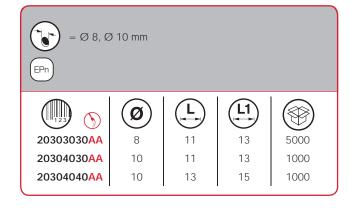








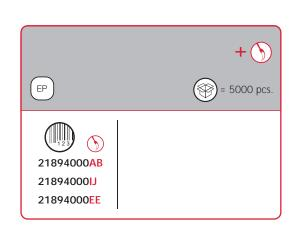




TARGET J12 PINION SCREW COVER





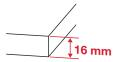






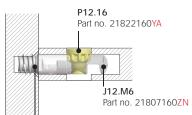




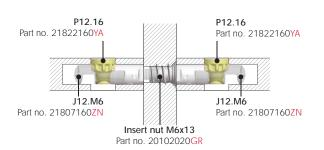


Euro thread



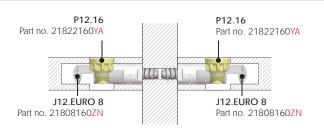


Insert nut M6x10 Part no. 20102010GR



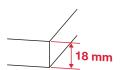
P12.16
Part no. 21822160YA

J12.EURO 12
Part no. 21808240ZN



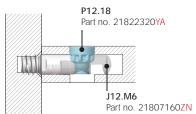
M6 thread



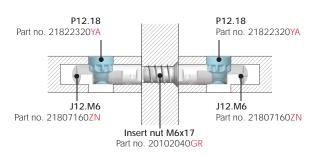


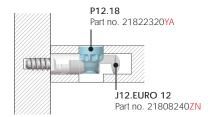
Euro thread

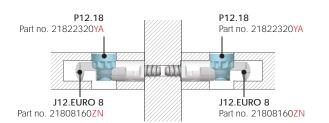




Insert nut M6x13
Part no. 20102020GR

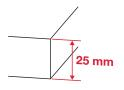






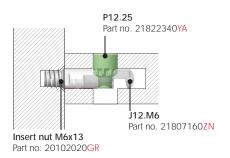


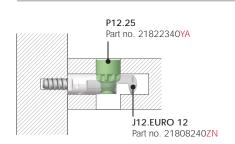


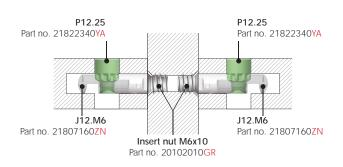


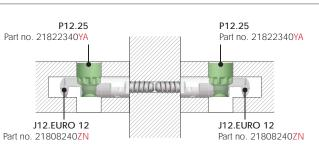
Euro thread















LH7.20 ADJUSTABLE LEVELLER FOR TARGET J12

LH levellers include a range of adjustable feet especially conceived for cabinet construction with TARGET J10 and TARGET J12.

Both LH7.28 and LH7.20 are suitable for wall units with weight-bearing bottoms and offer 5 mm adjustment with leveller safety locking when fully adjusted.

The engineering plastic glide is indipendent to prevent the scratching of the floor.

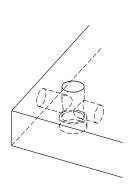
The loading capacity is 150 Kg each for both versions.

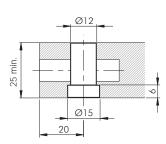
Specific features of LH7.20

- Minimum panel thickness 25mm in combination with Target J12.
- Adjustment to be carried out with an S4 key through the pinion hole (no need for extra drilling).

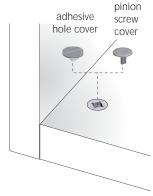




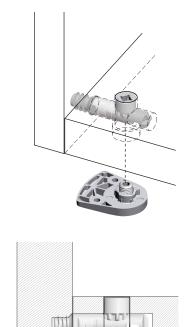


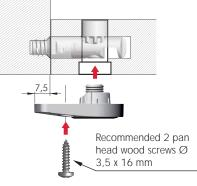


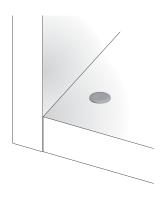




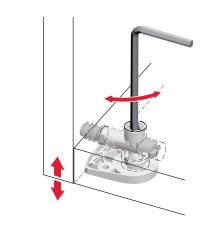
INSTALLATION

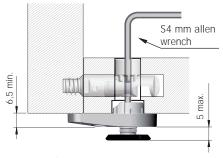






ADJUSTMENT

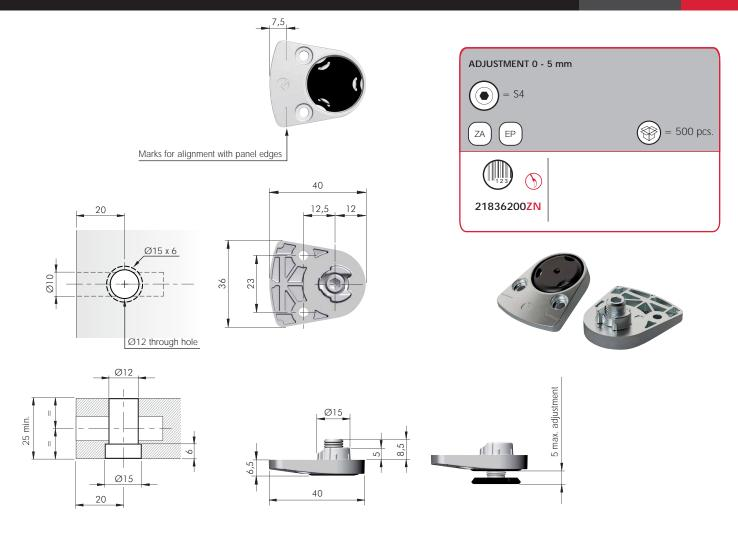




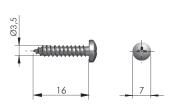
ADJUSTMENT 0 - 5 mm



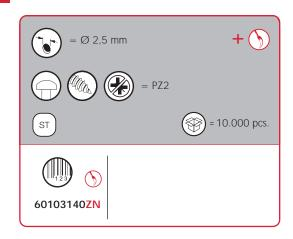




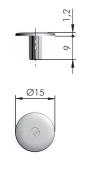
LH7.20 LEVELLER ACCESSORY



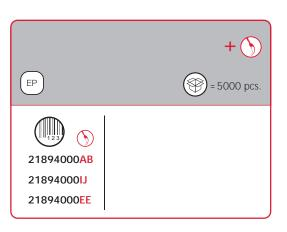




TARGET J12 PINION SCREW COVER









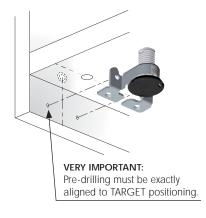


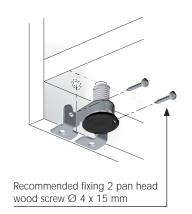
INTEGRATO TECH WITH TARGET J12







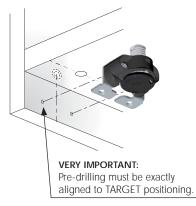




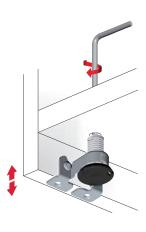
ADJUSTMENT



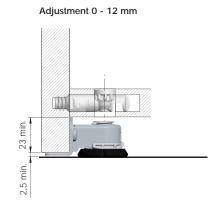


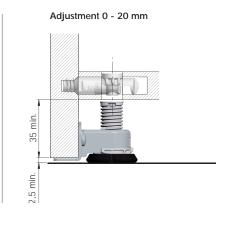






INTEGRATO TECH VERSIONS





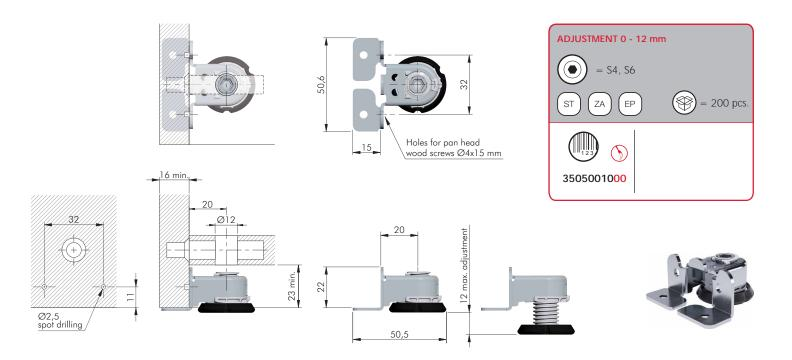
COVER CAP INSERTING



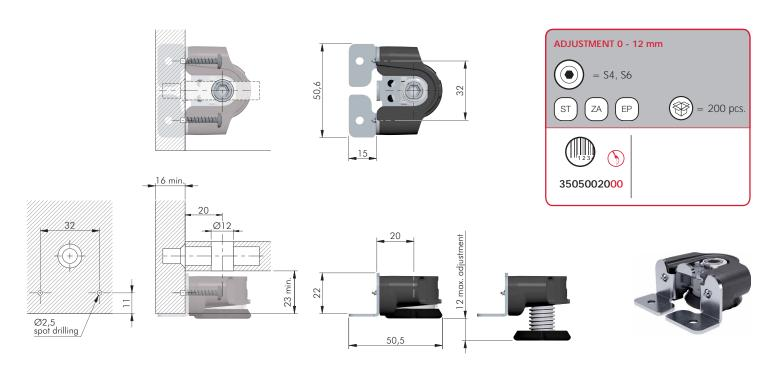




INTEGRATO TECH "A" ADJUSTMENT 12 mm



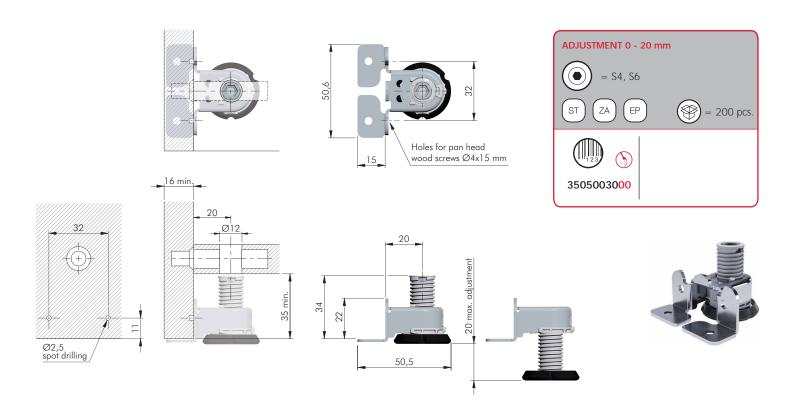
INTEGRATO TECH "A" ADJUSTMENT 12 mm WITH PRE-MOUNTED SCREWS



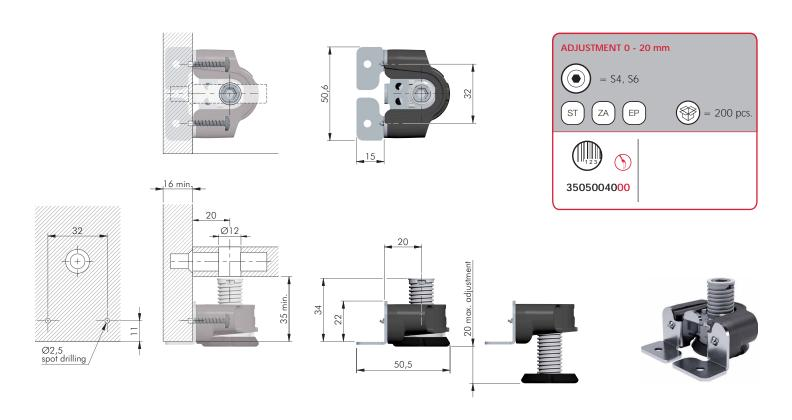




INTEGRATO TECH "A" ADJUSTMENT 20 mm



INTEGRATO TECH "A" ADJUSTMENT 20 mm WITH PRE-MOUNTED SCREWS




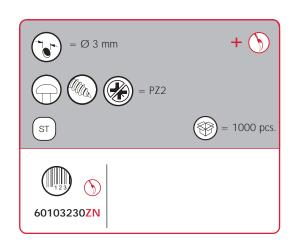




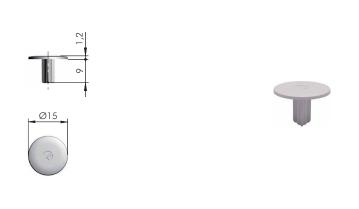


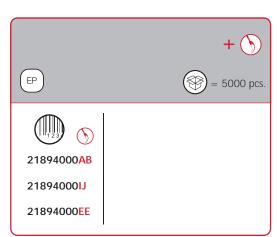
INTEGRATO TECH FIXING ACCESSORY






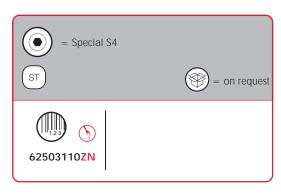
TARGET J12 PINION SCREW COVER





SPECIAL S4 ALLEN WRENCH









LH60.20 ADJUSTABLE LEVELLER FOR TARGET J12

LH levellers include a range of adjustable feet especially conceived for cabinet construction with TARGET J10 and TARGET J12.

LH60.20 is suitable for heavy duty wardrobes, bookcases, modular furniture, office furniture.

In particular it is conceived for furniture with 16 mm minimum thickness in the bottom panel and plinths of 60mm high.

It is possible to adjust the leveller from above, by using a S4mm allen wrench. The adjustment is 0-25 mm.

The loading capacity is 175 Kilos each.

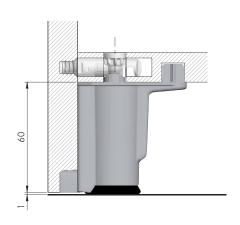
If LH60.20 is installed with Target J12 the adjustment can be carried out through the pinion screw, thus avoiding visible holes on the panel.

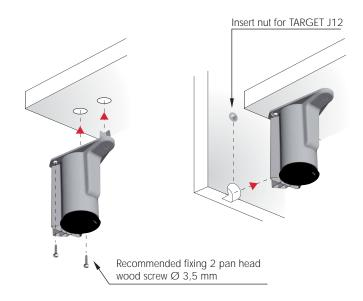
A lateral pin slots into the furniture side to achieve a structural connection, as well as an equal load distribution over the furniture side and base.

The zinc alloy foot is provided with an independent plastic glide for easier adjustment and to prevent floor scratching.

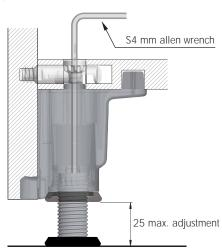


INSTALLATION



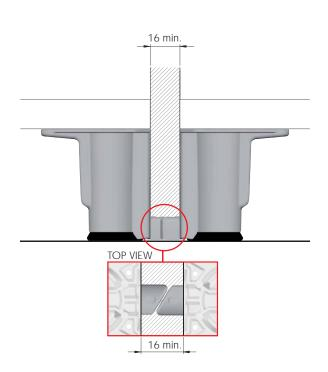


ADJUSTMENT



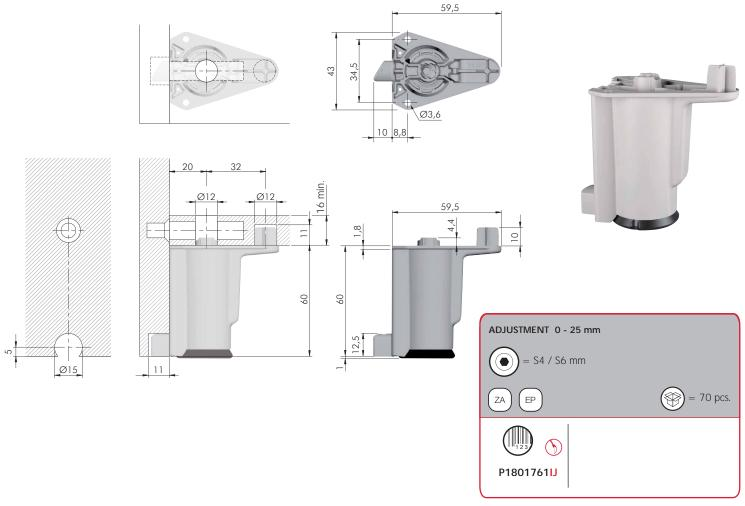
Adjustment 0 - 25 mm

APPLICATION FOR PARTITION 16 mm THICK



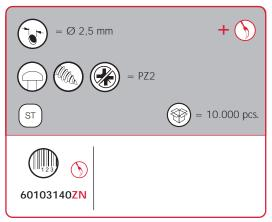






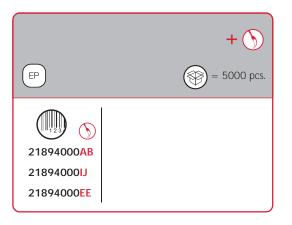
LH60.20 LEVELLER ACCESSORY





TARGET J12 PINION SCREW COVER











WIDE RANGE OF APPLICATIONS

Practical solution for a wide range of applications.



EASY PRE-ASSEMBLING

Simple pre-insertion into the panels. Conceived for automatic assembling.



SUITABLE FOR FURNITURE IN KIT

Its unique features make TARGET the ideal solution for kit furniture.



STRONG STRUCTURAL FASTENING

The panels are hard and securely fastened, therefore the cabinet is 100% stress-resistant.



NO HARDWARE KITS

There is no need of hardware kits.



HIGH-SPEED ASSEMBLING


Mounting is extremely fast and efficient thanks to the pre-assembling of the panels.





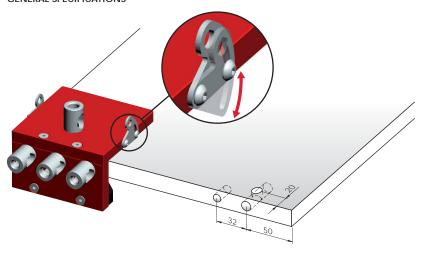


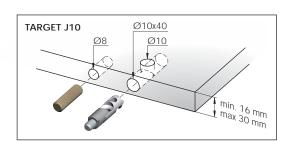
DRILLING JIG FOR TARGET J10-J12

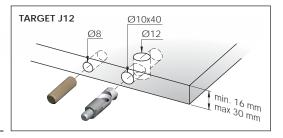




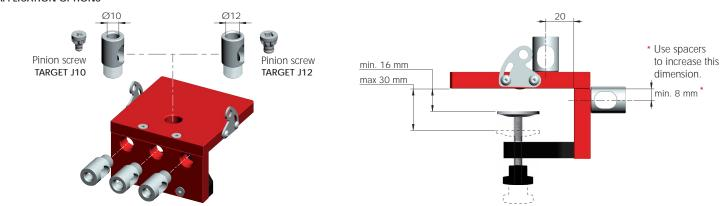
GENERAL SPECIFICATIONS



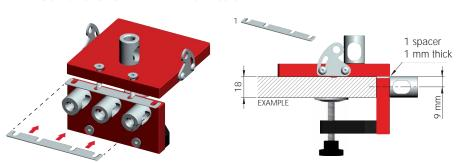


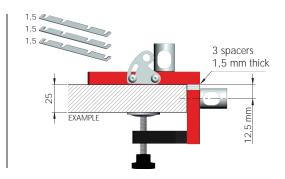


APPLICATION OPTIONS



DRILLING SPACERS FOR OTHER PANEL THICKNESSES

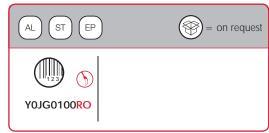






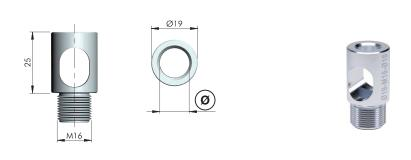
TARGET J10-J12 DRILLING JIG FOR PANEL THICKNESS 16 AND 18 mm

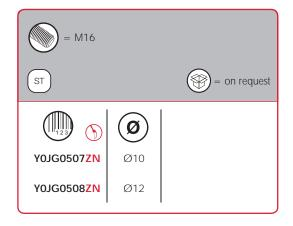


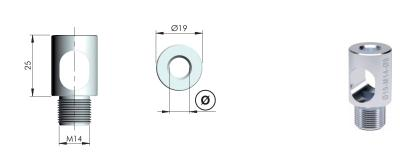


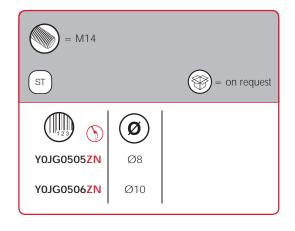
NOTE: The product code includes all the components shown in the picture.

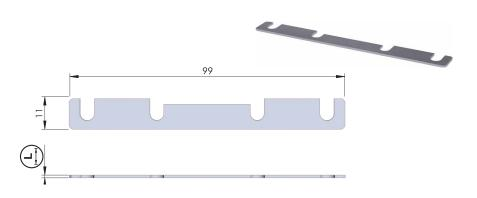
TARGET J10-J12 DRILLING JIG ACCESSORIES

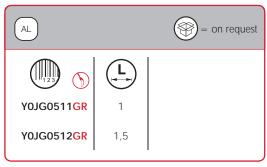










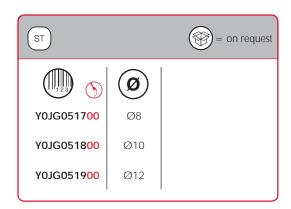







DRILLING JIG DEPTH STOP COLLARS





DRILL BITS






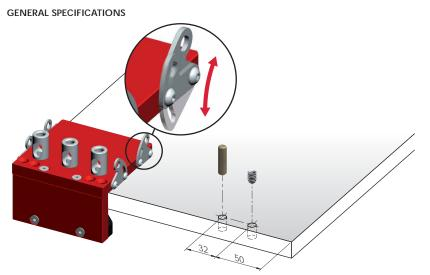
NOTE: For drilling jig we recommend to use precision-ground steel drill bit HSS-G.

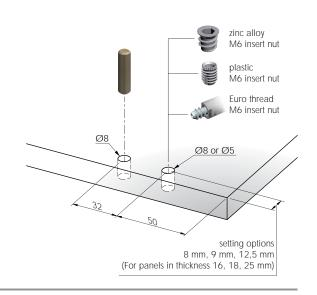


DRILLING JIG FOR SIDE PANELS



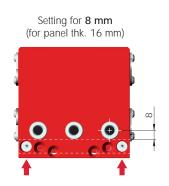


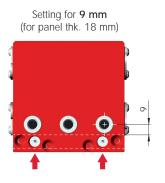


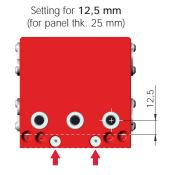


APPLICATION OPTIONS

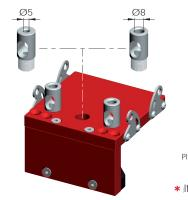




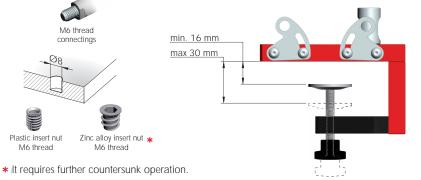








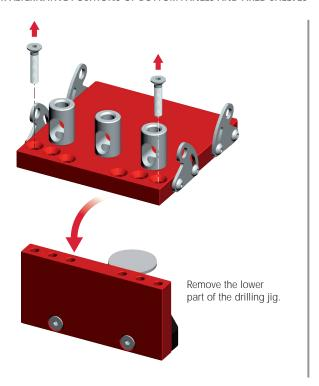


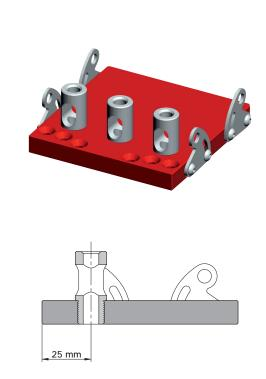




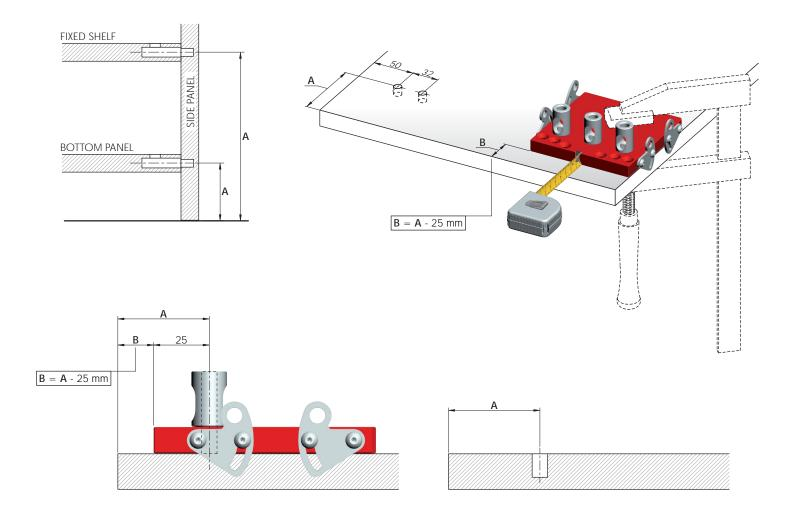


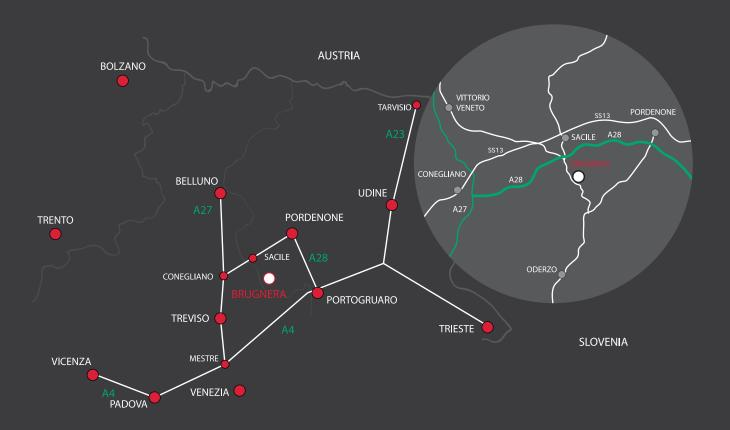
SETTING FOR ALTERNATIVE POSITIONS OF BOTTOM PANELS AND FIXED SHELVES





DRILLING JIG POSITIONING







www.italianaferramenta.it